

Property Rights and Artisanal Diamond Development

Household Survey Results from Liberia

Tim Fella
USAID Land Tenure and Conflict Specialist



Objective

Characterize the artisanal diamond mining sector through review of the results of a comprehensive household survey (826 miners) conducted in Liberia



Artisanal Diamond Mining in Liberia

- Actors:
 - "Miners" hold informal or formal mining claims
 - "Supporters" finance mining operations
 - "Diamond boys" provide labor on the claims
 - "Brokers" purchase diamonds from miners
 - "Dealers" purchase diamonds from brokers and export
- Pits are dug primarily using shovels / water pump
- Licenses are mandatory, cost US\$150 (doesn't include survey)







Baseline Survey Results

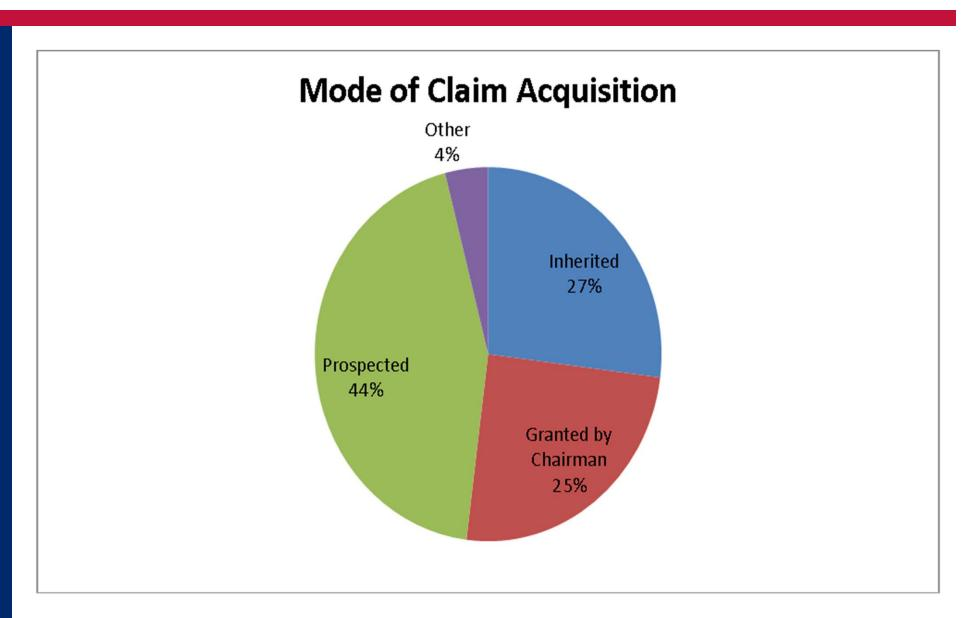
- Basic Demographic Information:
 - Per capita income: \$US 325
 - 76.4% of income from mining activities
 - 89% of miners are male, 11% female
 - 47% report having no formal education, 77% completed
 9th grade or less



Baseline Survey Results

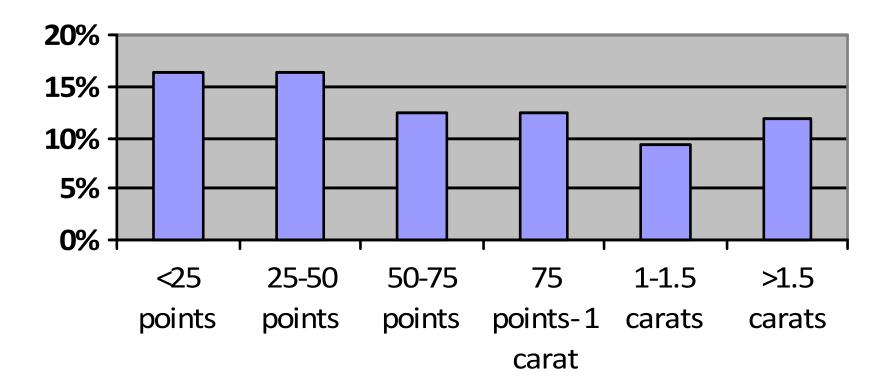
- General Mining Activities:
 - 18.3% have more than one claim
 - 40.6% report having a valid artisanal mining license for their claim (though this may be overstated)
 - Among the 59.4% of miners who are unlicensed:
 - 57.2 % have held a valid license in the past
 - 29.7% have a pending application for a license
 - 37.7% report holding another form of documentation





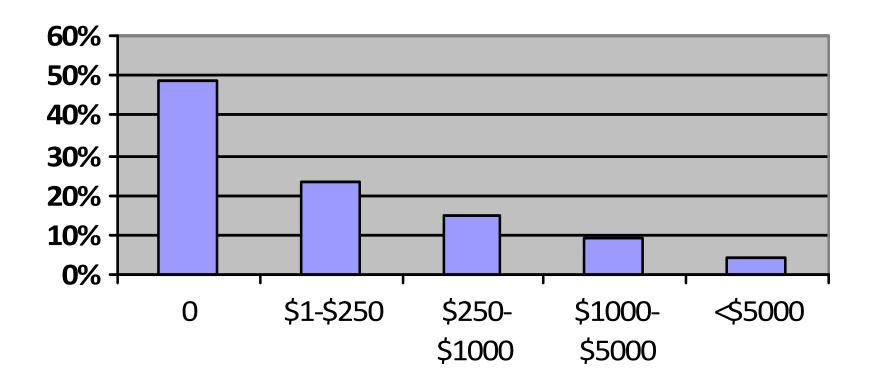


% of Stones by Weight

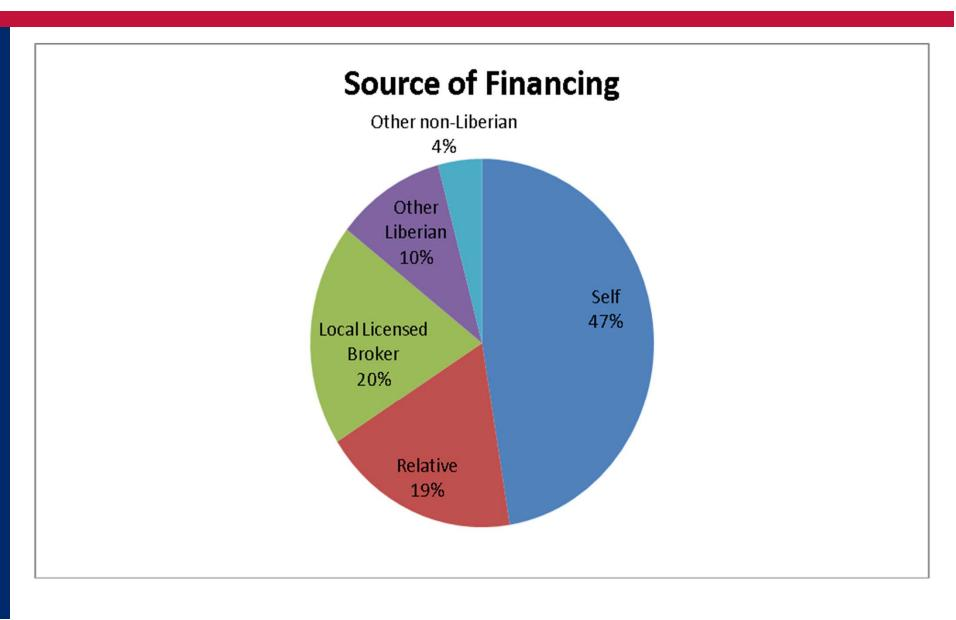




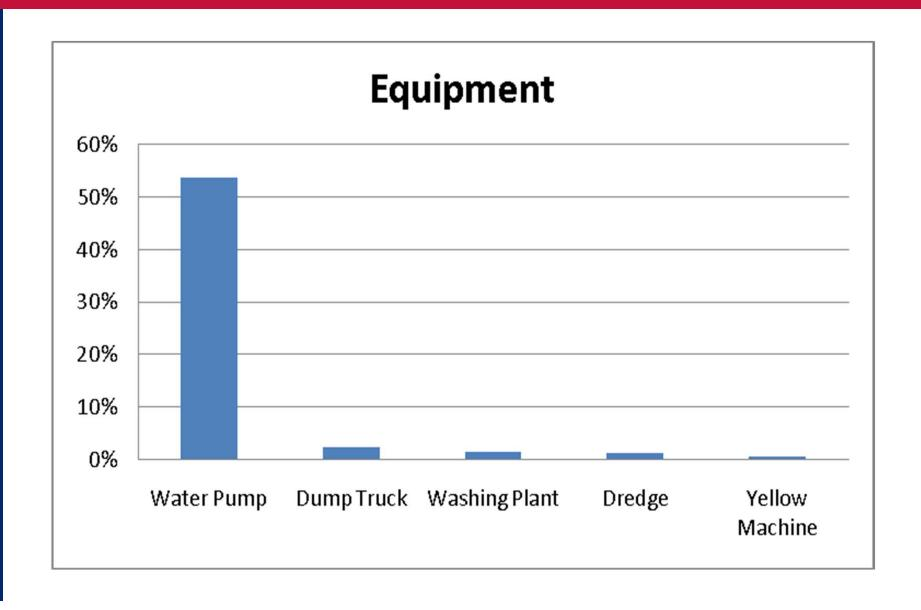
Total Revenues By Claim













Miners' Complaints and Worries

Which are important reasons to you for not digging more pits on your claim?

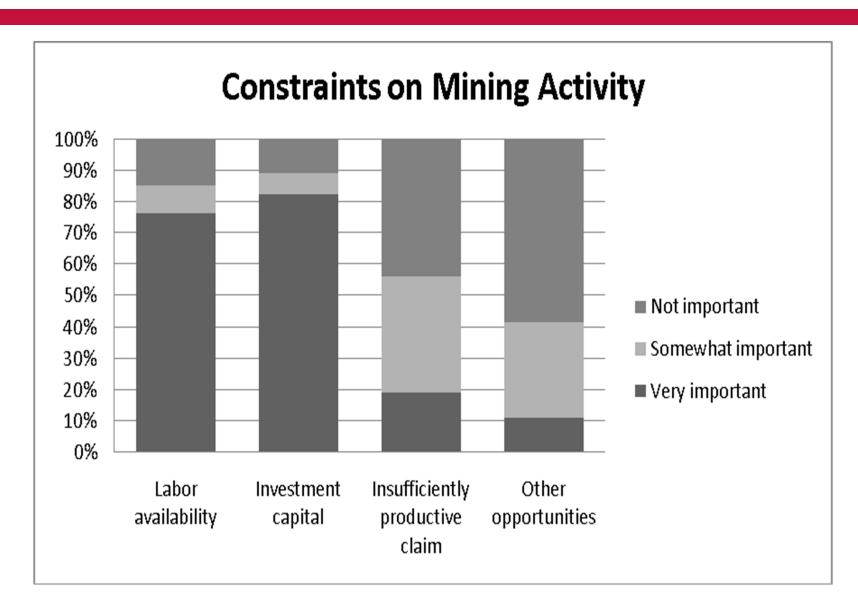
	Very Important	Somewhat Important	Not a problem
Hard to find diamond boys (labor)	76.2%	8.9%	14.5%
Hard to find financial support	81.3%	6.9%	10.6%
Not enough diamonds on claim	19.1%	37.0%	43.3%
Busy pursuing other opportunities	11.0%	30.4%	58.1%



Miners' Complaints and Worries

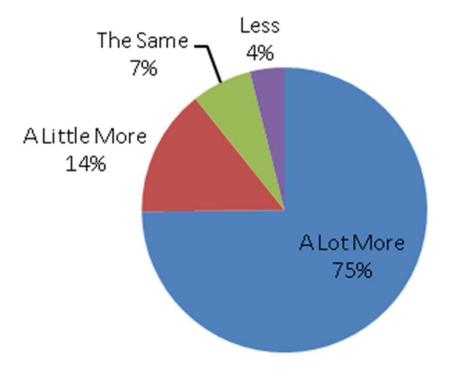
- Conflicts and Security:
 - 17.0% of mining households report having had a conflict over their mining claim
 - Over 50% of disputes occurred within the past 2 years
 - Majority of conflicts are related to the boundaries of claims
 - Who resolved the disputes?
 - The conflicting parties = 18.9% Police or courts = 1.8%
 - Mining chairman = 22.0% Other = 11.0%
 - Mining agent = 25.6% It was not resolved = 7.9%
 - Are you worried about future conflicts over your claims?
 - Yes, very worried = 39.7%
 - Yes, a little worried = 20.3%
 - No, not worried at all = 39.7%



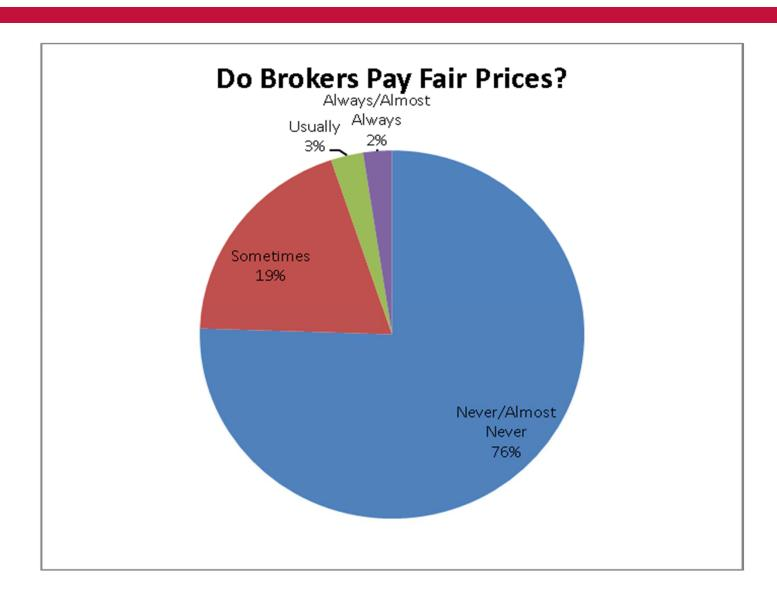












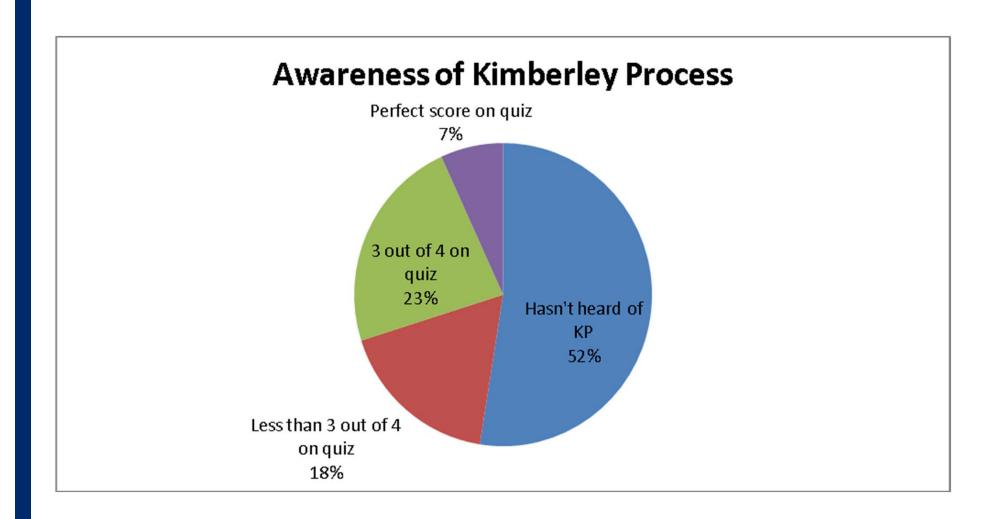


Baseline Survey Results

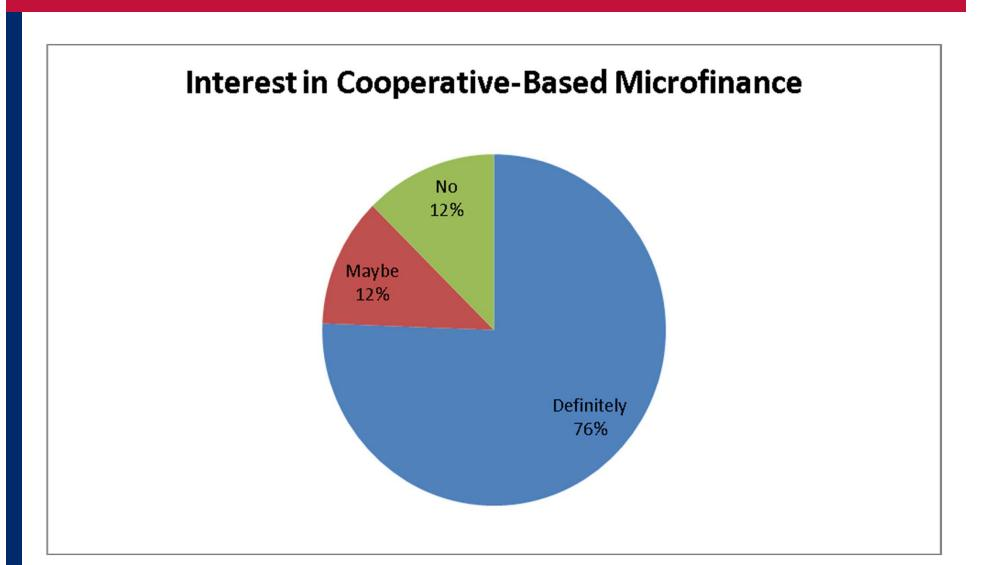
- Policy Awareness and Perceptions:
 - 48% of survey respondents had heard of the KPCS
 - Mini Quiz administered to those who had heard of KPCS:

What steps are part of the KPCS?	Yes	No
Getting a mining license for any claim that you are mining	81.8%	8.2%
Asking the mining agent for the correct price of each diamond you find	56.2%	30.8%
Registering all diamonds you find with the Regional Diamond Office	83.7%	6.8%
Giving a voucher to the broker when the diamond is sold	65.5%	17.9%

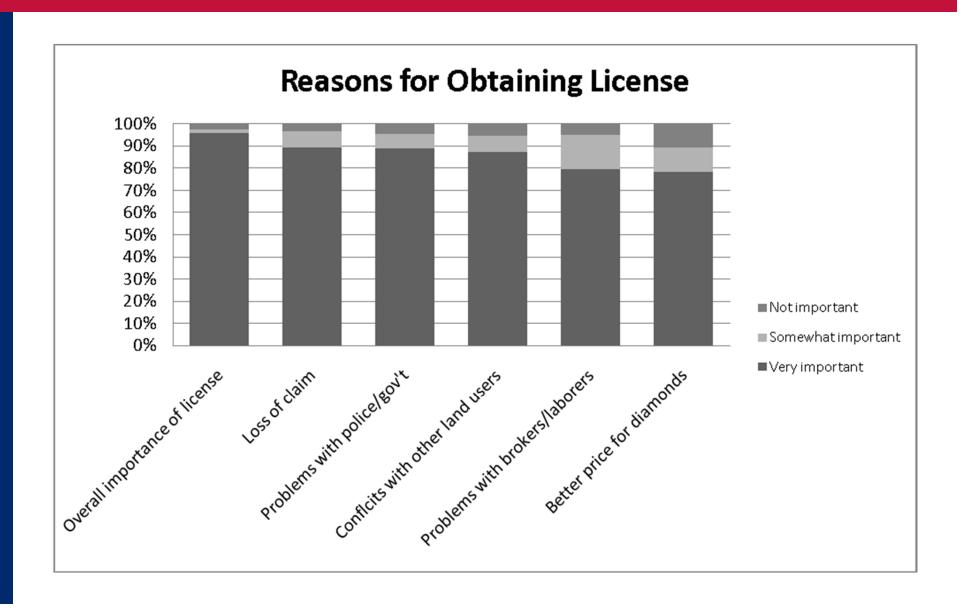














Thank You